

FEATURES:

- Forged brass construction
- Valve cartridge 18.30.893
- · Adjustable hot limit safety stop
- Reversible cartridge
- 5.6 GPM @ 45 PSI
- · Includes showerhead, arm, and flange
- Certified to meet or exceed the following codes and standards: ASME A112.18.1/CSAB 125.1-2012

Specifications

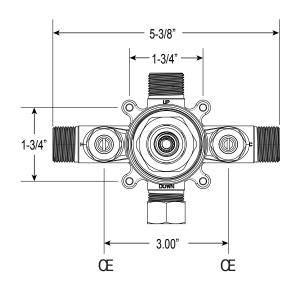
Series 400

Pressure Balance Shower Set

1.000664 (1.000664T - Trim Only)

Portsmouth Handle

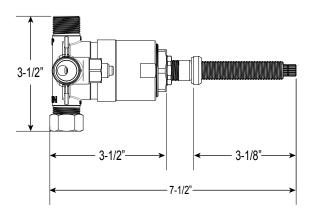
16 pt.



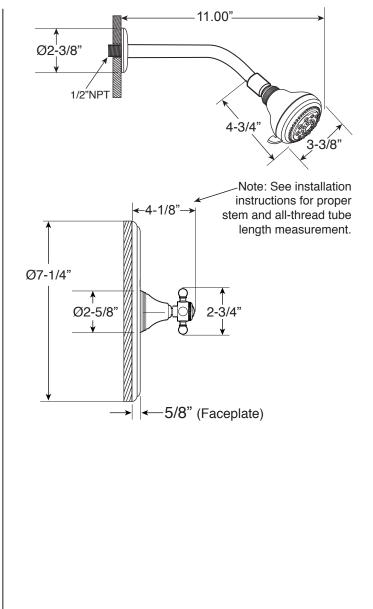
FRONT VIEW

*Note: Stem and all-thread tube will be sent with handle trim.

SIDE VIEW



* Current valve in use: Circa 4/2014 - present Contact Customer Service for Older Versions ** For additional information on cartridges or extension kits, see 'Rough Valving' section in current catalog.



Note: Measurements are subject to change. No responsibility is assumed for use of superseded or voided pages.