

## Specifications

## **FEATURES:**

- · Forged brass construction
- · Valve cartridge 18.30.893
- · Diverter cartridge: 18.30.898
- · Adjustable hot limit safety stop
- · Reversible cartridge
- 4.5 GPM @ 45 PSI
- · Certified to meet or exceed the following codes and standards: ASME A112.18.1/CSAB 125.1-2012

Series 3200

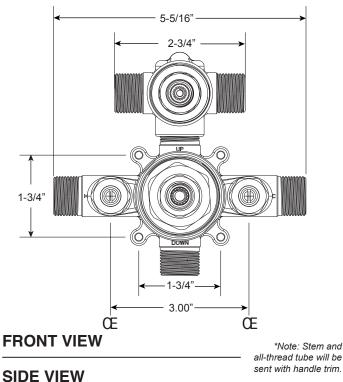
Pressure Balance Shower by Shower Set

1.004167

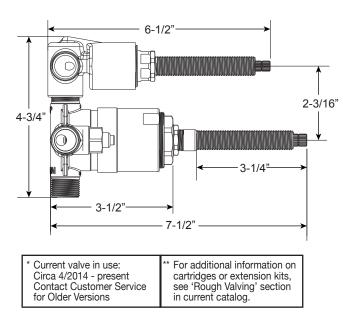
(1.004167T - Trim Only)

**Georgian Handle** 

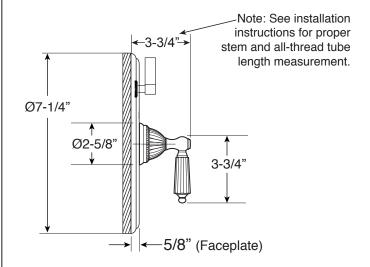
16 pt.



all-thread tube will be sent with handle trim



Note: Must purchase desired shower components separately. See current catalog for options.



Note: Measurements are subject to change. No responsibility is assumed for use of superseded or voided pages.