

SPECIFICATIONS

FEATURES:

- · Forged brass construction
- · Valve cartridge 18.30.893
- Diverter cartridge: 18.30.898
- · Adjustable hot limit safety stop
- · Reversible cartridge
- 4.5 GPM @ 45 PSI
- · Certified to meet or exceed the following codes and standards: ASME A112.18.1/CSAB 125.1-2012

Series 300/350

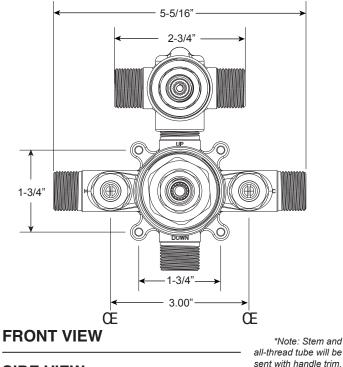
Pressure Balance Shower by Shower Set

1.005567

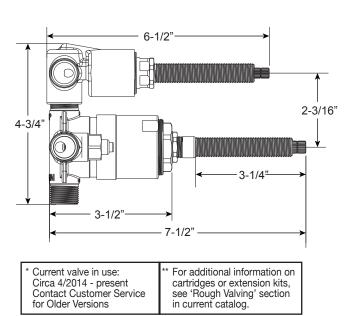
(1.005567T - Trim Only)

St. Michel Handle

16 pt.

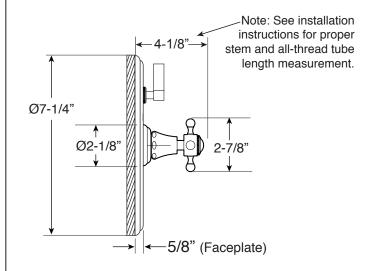


SIDE VIEW



Please Note:

Must purchase the two desired shower components separately. See current catalog for shower component options.



Note: Measurements are subject to change. No responsibility is assumed for use of superseded or voided pages.