

· Forged brass construction · Valve cartridge 18.30.893

· Reversible cartridge

• Diverter cartridge: 18.30.898

· Adjustable hot limit safety stop

**FEATURES:** 

## **SPECIFICATIONS**

Series 3200

Pressure Balance Shower by Shower Set

1.006567

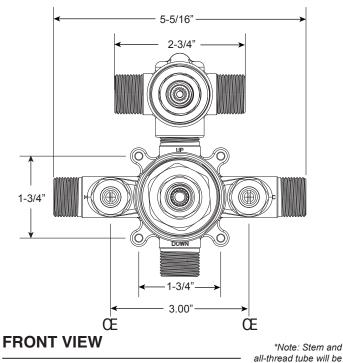
16 pt.

(1.006567T - Trim Only)

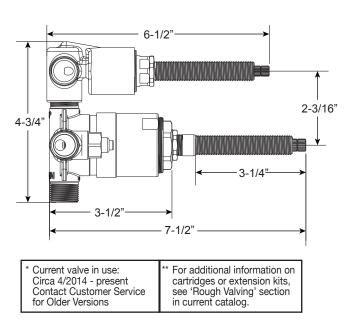
**Luxembourg Handle** 

• 4.5 GPM @ 45 PSI · Certified to meet or exceed the following codes and standards:

ASME A112.18.1/CSAB 125.1-2012

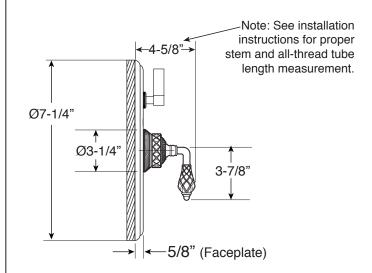


## SIDE VIEW



## **Please Note:**

Must purchase the two desired shower components separately. See current catalog for shower component options.



Note: Measurements are subject to change. No responsibility is assumed for use of superseded or voided pages.

sent with handle trim.