

Features:

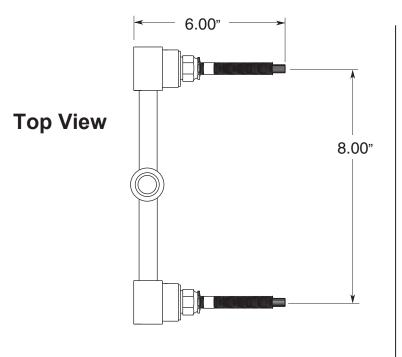
- · Forged brass construction
- 8" Center to Center valve (18.30.008)
- 10" Center to Center (18.30.141) available on request
- Includes multi-spray showerhead (18.10.051)
- Replacement ceramic disc cartridges: COLD 18.30.035 / HOT 18.30.036
- Certified to meet or exceed the following codes and standards: ASME A112.18.1/CSAB 125.1-2011

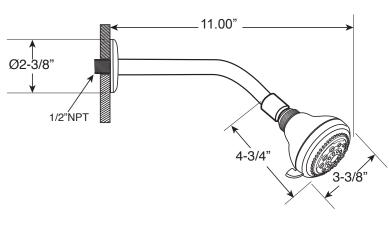
SPECIFICATIONS

2 Valve Shower Set

8" Spread 1.007642F Waldorf Lever (Ceramic Lever)

(1.007642FT Trim Only)



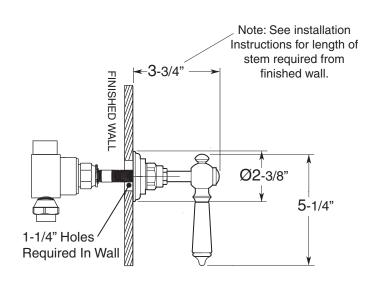


1/2" FIP Outlets (Top & Bottom) 16 pt Stem Extension locking nut

NO HEAT-NO TORCH

1/2" FIP Intlets (Ground Union Joint)

Side View



Note: Measurements are subject to change or cancellation. No responsibility is assumed for use of superseded or voided pages.