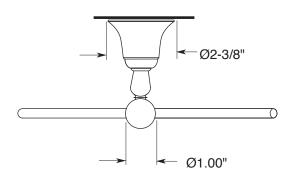
FEATURES:

- · All brass construction.
- Available in all Sigma finishes. Warranty varies according to finish selection.
- · Mounting brackets and screws are supplied.

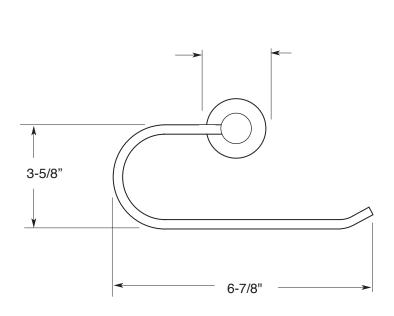


1.25SP00

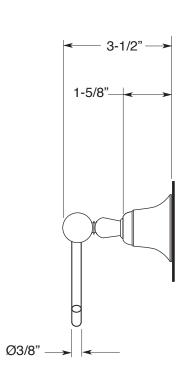
Accessories



TOP VIEW



FRONT VIEW



SIDE VIEW

Note: Measurements are subject to change or cancellation. No responsibility is assumed for use of superseded or voided pages.